## ACCURATE

LOCK & HARDWARE

AMERICAN CRAFTED SINCE 1972

8500 | 8600 Mortise Locks

FOR NARROW STILE DOORS

## DESIGNED WITH STILE IN MIND

#### 8500 | 8600 NARROW BACKSET MORTISE LOCKS

- Narrow backsets including  $1^1/_4$ ",  $1^1/_2$ ",  $1^3/_4$ ", 2", and  $2^1/_4$ " ideal for narrow stile doors (minimum  $2^3/_8$ " stile recommended)
- For use with Accurate's Levers or custom fitted for most manufacturers' sectional (rose) trim\*
- For lever x lever applications (knob x knob functionality available with some restrictions)
- Compatible with SilentPac™ Lever Dampening Disc
- Available for upside down, European-style installation
- Can be customized for use on rabbeted doors (with standard or traditional style rabbeted kits)



**8524 ENTRY LOCK** 

\* Please call for assistance when using escutcheons

11

11

10

9

8

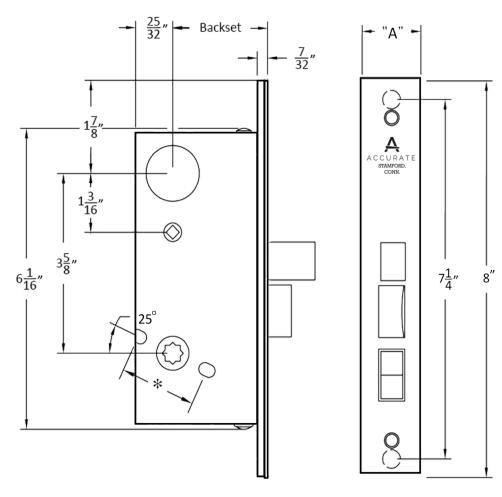
7

6

.

#### 1.0

## 8500/8600 Series: Technical Details



\* To accommodate through-bolting 1  $\frac{1}{2}$ " to  $\frac{1^{11}}{16}$ " center to center

**A:** 1 ¼" (8500 locks, for 1 ¾" thick doors) or 1" (8600 locks, for 1  $^{3}/_{8}$ " thick doors)

**BACKSET:** 1¼", 1 ½", 1 ¾", 2", 2 ¼"

**CASE:** Heavy gauge, plated steel  $(^{27}/_{32})$  thick)

**ARMOR FRONT:** Adjustable bevel brass, bronze, or stainless steel, finished as required (see all finish options pg. 9)

**LATCH BOLT:** Brass, solid type  $\frac{1}{2}$ " x 1  $\frac{1}{2}$ " throw

**DEADBOLT:** Brass, 1" throw. (Other throw sizes available as a custom order. Please call for assistance.)

**STRIKE:**  $4^{7}/_{8}$ " ASA

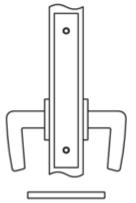
**HUBS:** Available in different sizes to be compatible with various trims

**THUMB TURN HUB:**  $^{3}/_{16}$ " (5mm) on the diamond

**DUST BOX:** Brass, stainless steel or US10B

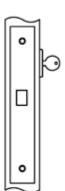
10

## 8500/8600 Series: Functions



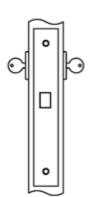
#### 8500ADL/8600ADL **ACTIVE DUMMY LOCK**

Active handles inside and out.




8501/8601 **DEADLOCK** (ANSI SERIES 1000-F18)

Deadbolt by key outside. No inside operation.



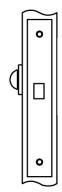
8502/8602 **DEADLOCK** (ANSI SERIES 1000-F16)

Deadbolt by key either side.



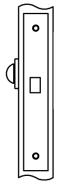
#### 8503/8603 **DEADLOCK** (ANSI SERIES 1000-F17)

Deadbolt by key outside and turn piece inside.



#### 8504/8604 **DEADLOCK**

Deadbolt by turn piece inside. No inside operation.



#### 8505/8605 **DEADLOCK**

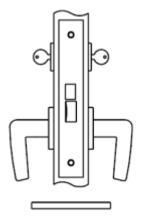
Deadbolt by turn piece inside and emergency key outside.

11

10

11 | 10 | 9 | 8 | 7 | 6 | 5 | 4 | 3 | 2

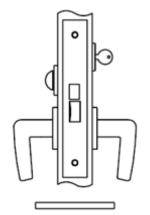
## 8500/8600 Series: Functions



#### 8522/8622 STORE DORE LOCK (ANSI SERIES 1000-F14)

Latch bolt by handle either side.

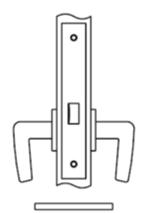
Deadbolt by key either side.



#### 8524/8624 DORMITORY (ANSI SERIES 1000-F21)

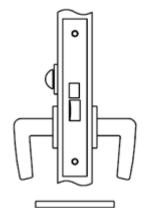
Latch bolt by handle either side.

Deadbolt by key outside and turn piece inside.



#### 8525/8625 PASSAGE AND CLOSET LATCH (ANSI SERIES 1000-F01)

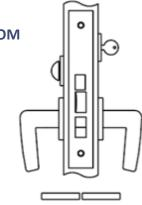
Latch bolt by lever either side.



#### 8539/8639 PRIVACY BEDROOM OR BATHROOM

Latch bolt by handle either side.

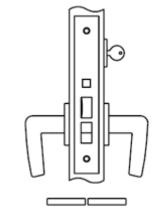
Deadbolt by turn piece inside and optional emergency key outside.



#### 8548/8648 ENTRANCE OR APARTMENT (ANSI SERIES 1000-F12)

Latch bolt by key outside and handle either side unless outside handle is locked by toggle-action stop.

Deadbolt by key outside and turn piece inside.



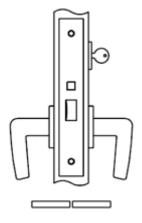
#### 8556/8656 ENTRANCE OR OFFICE (ANSI SERIES 1000-F04)

Latch bolt by key outside and handle either side unless outside handle is locked by toggle-action stop.

Auxiliary latch deadlocks latch bolt.

11 | 10 | 9 | 8 | 7 | 6 | 5 | 4 | 3 | 2

## 8500/8600 Series: Functions + Special Options



#### 8559/8659 STOREROOM OR CLOSET

Latch by handle inside and key outside.

Outside handle always rigid.

Auxiliary latch deadlocks latch bolt.

#### 8500/8600 SPECIAL OPTIONS

The 8500 / 8600 locks are "lever locks".

They can be configured for use with knobs (rotation both ways) on most functions with the exception of 8559/8659 and 8556/8656 functions (knob will rotate one way only).

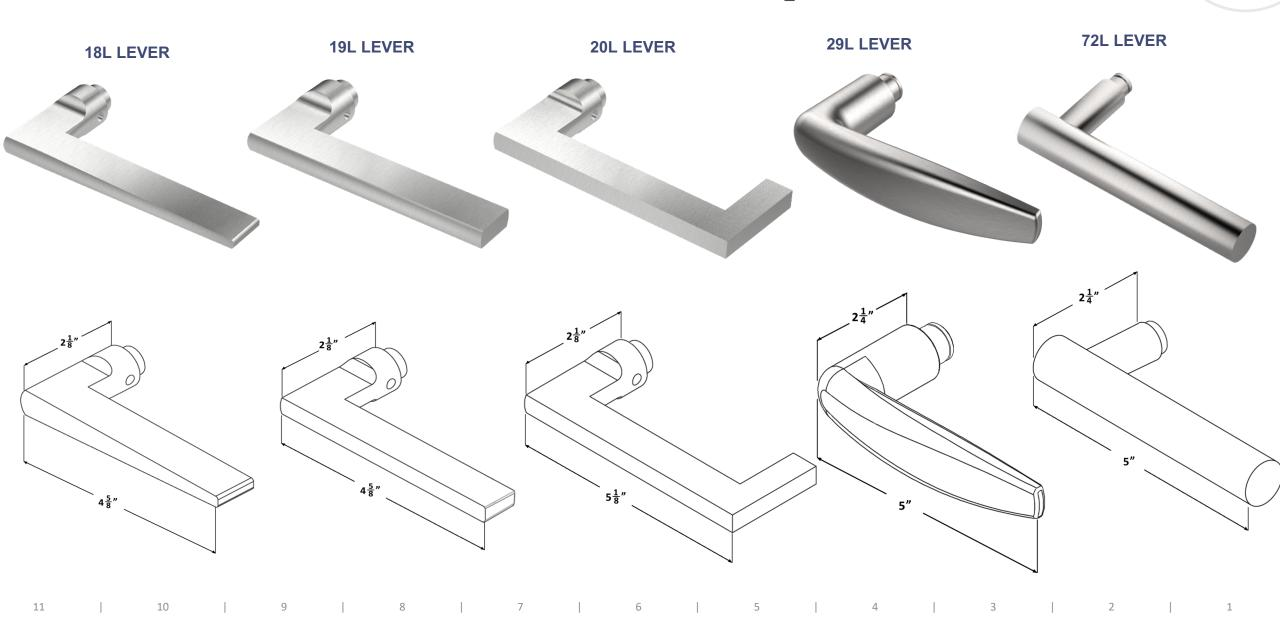
#### **UPSIDE DOWN LOCKS**

The 8500 / 8600 locks are available for upside down configuration (lever or knob high) with the exception of the 8548/8648, 8556/8656, and 8559/8659 functions.

Please note that on upside down locks that accept cylinders, the cylinder core will be upside down as well—we recommend specifying cylinders without face markings.


#### 1 | 10 | 9 | 8 | 7 | 6 | 5 | 4 | 3 | 2

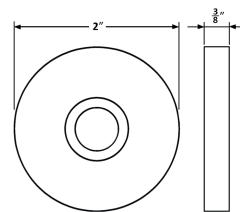
## Accurate Lever Trim Options



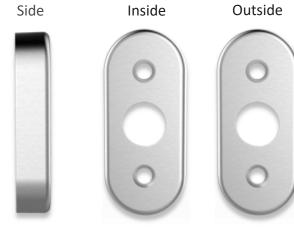
## Accurate Rose Options

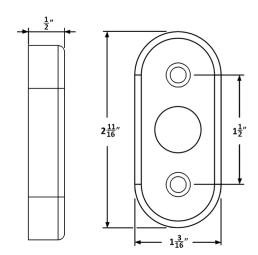
#### 1R ROSE





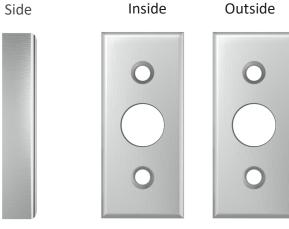
#### 2R ROSE\*

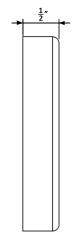


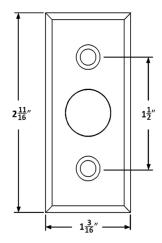


\*2R + 4R Roses are not compatible with SilentPac™ Lever Dampening Disc
2R + 4R Roses need to be surface mounted when paired with the 8500/8600 Series

#### 4R ROSE\*







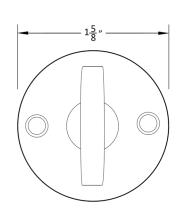
| 10 | 9 | 8 | 7 |

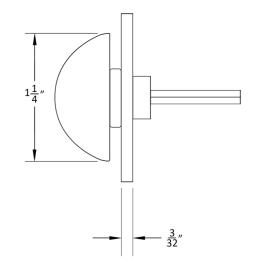
7 | 6 | 5 | 4 | 3 | 2

## Accurate Thumb Turn + Accessories

GF1106 THUMB TURN

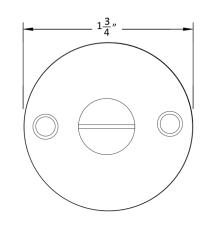


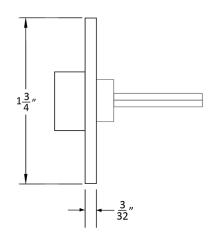




7200ER EMERGENCY COIN RELEASE







11

.0

9

6

Ī

5

4

3

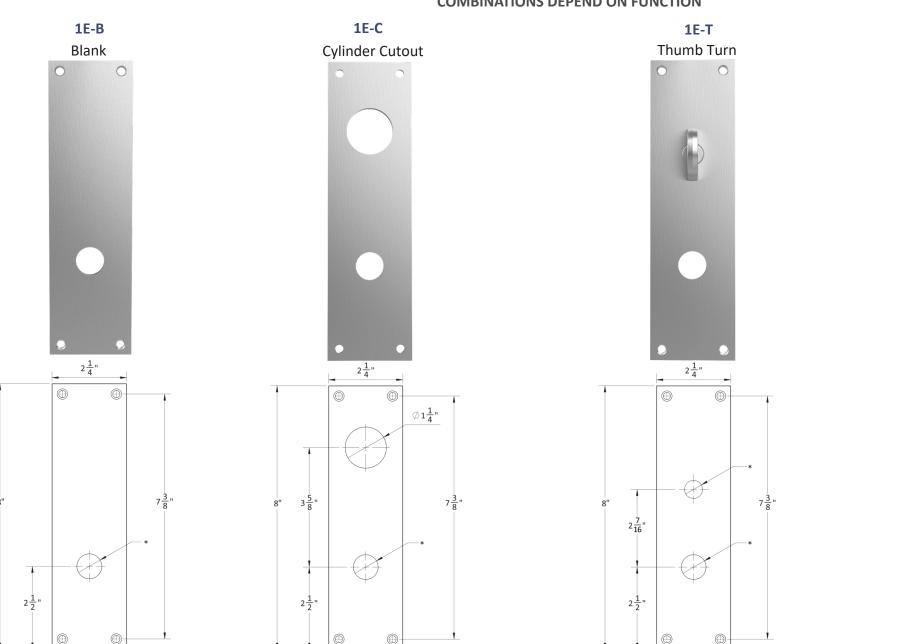
2

Т

## **Accurate Escutcheon Options**

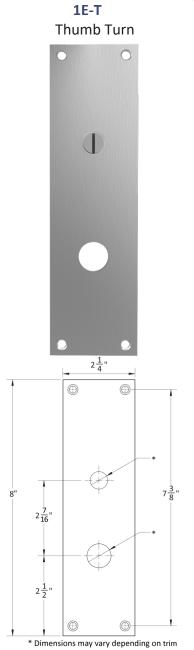
\* Dimensions may vary depending on trim

**COMBINATIONS DEPEND ON FUNCTION** 



\* Dimensions may vary depending on trim

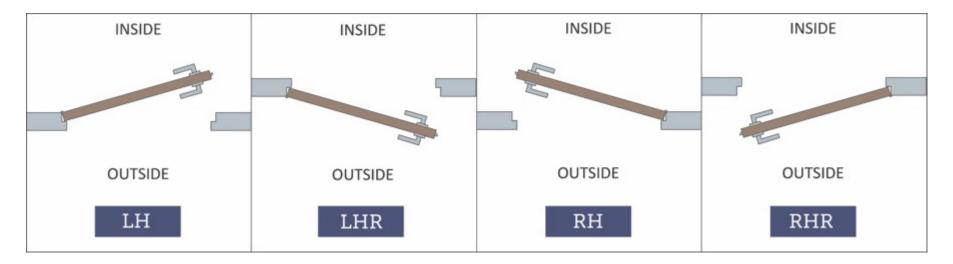
\* Dimensions may vary depending on trim



## HOW TO SPECIFY

#### **HANDING**

11



#### **FINISHES**

GROUP 1: US4, US4NL, US32D\*, US26D

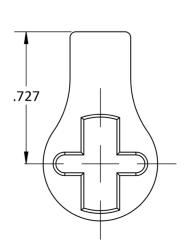
**GROUP 2:** US3, US3NL, US26, US32\*, US9\*, US10\*, US10B, US14, US15,

US19

GROUP 3: BN, BB, TN, TB, DURO, ESN, US15A, US5

\* Trim options (including Accurate levers) may not be available in US32D, US32, US9, or US10 finish. Please call for assistance.

To view example of finishes visit: Accurate Finishes

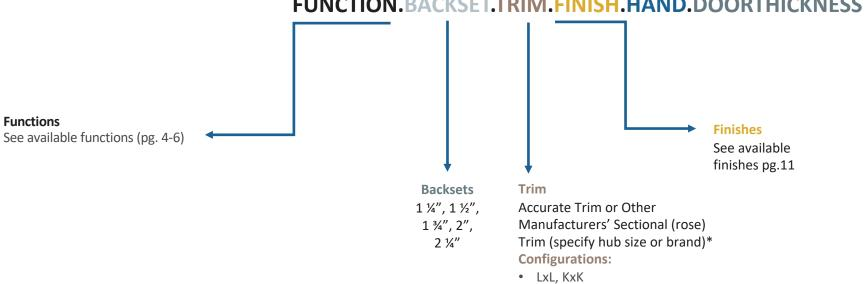


#### **CYLINDERS & KEYING**

8500/8600 series locks accept any standard
American mortise cylinder. For details on required
cams and compatibility with other manufacturers'
cylinders, please visit: <u>Accurate Support.</u>

### HOW TO SPECIFY

#### FUNCTION.BACKSET.TRIM.FINISH.HAND.DOORTHICKNESS



#### **EXAMPLES**

Storeroom Lock | Other Manufacturers' Trim

E.g.: 8559.2.LxL.8mm.US26D.RH.214

**Entry Lock | Other Manufacturers' Sectional Knobs** 

E.g.: 8524.214.KxK-7.2mm.US3. RH.134

Office Lock | Accurate Trim

E.g.: 8556.114.18L/2R.US26D.LH.134

Privacy Lock, Upside Down (Lever Above Thumb Turn) | Accurate Trim E.g.: 8639USD.134.LxL.19L/1R.GF1106.US4.LHR.138

Passage Lock, Upside Down (Knob High) | Other Manufacturers' Trim E.g.: 8525USD.112.KxK-7mm.US3NL.RH.134

Thumb turns and accessories must be listed separately when required.

\*Note: For compatibility please verify vertical spacing as well as through-bolting locations or call for assistance.

11

| 10 | 9 | 8 | 7 | 6 | 5 | 4 | 3 | 2 | 1

# ACCURATE LOCK & HARDWARE MANUFACTURERS OF LOCKS AND CUSTOM ARCHITECTURAL HARDWARE

1 Annie Place | Stamford, CT 06902

**P:** 203.348.8865 **F:** 203.348.5234

E: sales@accuratelockandhardware.com

www.accuratelockandhardware.com

