Cat. No. ATFSN65IG-XX





L: 65" W: 28-½" H: 29-¼"

Water depth: 17-1/8" to top of tub Water depth 14" to overflow Overflow slot length: 3"

Center drain to back of rim: 14-1/4"

Bottom of drain to floor: 3" Bathing well to floor: 4-1/2"

The following is recommended for ATFSN tubs:

•Faucets: part #4602

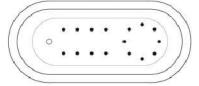
•Rigid, freestanding supplies: part #4502



For easier installation we recommend use of 5598-ITD Easy Install Rough-In Kit

Gallon Capacity: 47
Shipping Weight: 175 lbs.
Empty Weight: 90 lbs.
Filled Weight: 483 lbs.





(Air jet configuration if system is added, more info on page 2.)

Features:

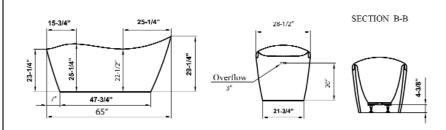
- ► Interior and exterior walls acrylic sheets
- ▶ Drain and overflow covers included (available in 7 finishes)
- ► Rim is 1-5/" wide
- ► No faucet holes
- ► Overflow slot with integrated drain
- ► Drain included
- ► Includes built-in adjusters
- ► Angle slope of tub: 29 °
- ▶ Option to add foam insulation between tub walls available
- ► Tub is thoroughly inspected before shipment
- ▶ New: Air jet system now available, more info on page 2

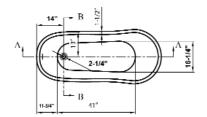
Finishes:

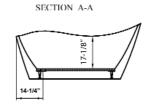
CP Polished ChromeBN Brushed NickelORB Oil Rubbed BronzePB Polished BrassPN Polished Nickel

WT White MB Matte Black

Custom Colors Available (inside of tub is always white enamel): Painted bathtubs are considered "special order" and are not returnable \$160 Bisque or Black \$250 Designer Color







Dimensions of fixture are nominal and specifications subject to change without notice





- A AIR JET Bottom air jets for maximum bubble action.
- B BLOWER The heart of the massage system.
- C MANIFOLD Double back flow security prevention device.
- D FLEXIBLE PVC HOSING IAPMO certified.
- E MAIN AIR INTAKE HOSE High temperature and pressure resistant.

Air Kit is installed in tub before shipment

Features:

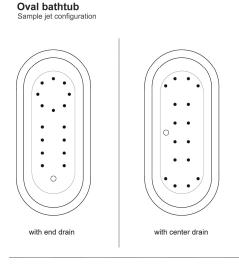
- ► 750 Watt blower motor operates system
- ► 300 Watt air heater warms air
- ► System powered by 120V
- ▶ 16 brass air jets placed in bottom of tub
- ► Each air jet has 24 holes
- ► Air jet caps available in white (AIR KIT 1) or black (AIR KIT 2)
- ► Includes 1¼" x 3' main air hose plus 1¼" x 9' extension hose
- ► Automatic system purge after each use
- ► Automatic safety timer turns off system after 20 minutes
- ► Includes water tight remote control
- ➤ Compatible with most acrylic, copper and resin tubs with no feet
- ▶ Not available with cast iron tubs or tubs with feet

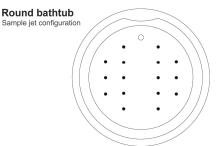
INSIDE TUB VIEW - WILL VARY BY TUB DESIGN

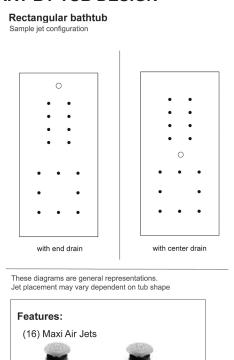




Remote







Elbows for air jets

Tees for air jets