

Morningside™

Wall-mount Wheelchair Bathroom Sink K-12634-R

Features

- Made from premium materials that withstand high-volume usage
- Constructed of vitreous china
- 20"L x 27"W
- Wall-mount installation
- 11-1/2" center drilling
- Includes soap dispenser drilling on right
- Drilled for concealed arm carrier
- ADA-compliant when installed with K-13885 offset drain



K-8998 P-Trap K-7131-A Offset Drain



ADA

Codes/Standards

ASME A112.19.2/CSA B45.1 ADA ICC/ANSI A117.1

KOHLER® One-Year Limited Warranty

See website for detailed warranty information.

Available Colors/Finishes

Color tiles intended for reference only.

Color Code Description

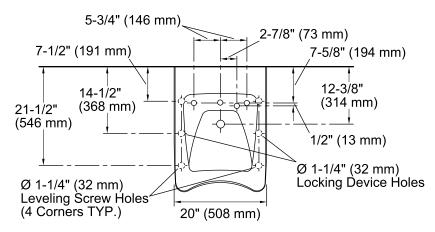
0 White 96 Biscuit

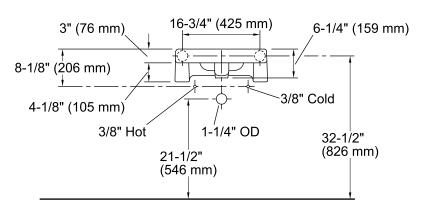


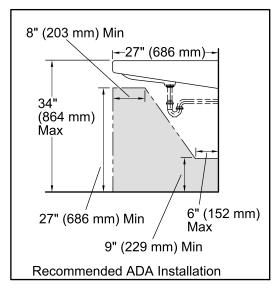


Morningside™

Wall-mount Wheelchair Bathroom Sink K-12634-R







Technical Information

All product dimensions are nominal.

Bowl configuration: Single Installation: Wall-mount

Bowl area (Only): Length: 14" (356 mm)

Width: 13" (330 mm)

Water depth: 2-5/8" (67 mm)

Number of deck holes: 4

Faucet hole(s): 1-3/8" (35 mm) Soap/Lotion hole: 1-1/4" (32 mm) Drain hole: 1-3/4" (44 mm)

Notes

Install this product according to the installation instructions.

ADA compliant when installed to the specific requirements of these regulations.

