# Occasion™

# **KOHLER** Faucets

# Cross bathroom sink faucet handles K-27010-3

#### **Features**

- Two cross handles offer separate control of hot and cold
- Part of the Occasion bathroom faucet and accessory collection.
- UltraGlide® valves with dry-stem technology are designed to eliminate common leak paths and provide smooth, effortless control.

#### Material

- Premium metal construction for durability and reliability.
- KOHLER finishes resist corrosion and tarnishing.

### Installation

- For 8" 16" (203 406 mm) centers.
- Deck-mount.
- Handles are preassembled on valves to simplify installation.

# **Required Products/Accessories**

For above-counter installation

K-27008 Bathroom sink faucet spout with Cane design, 1.2

K-27008-K Bathroom sink faucet spout with Cane design, 1.0 ADA

K-27008-N Bathroom sink faucet spout with Cane design, 0.5 CSA B651

K-27009 Bathroom sink faucet spout with Straight design, 1.2 K-27009-K Bathroom sink faucet spout with Straight design,

1.0 gpm K-27009-N Bathroom sink faucet spout with Straight design,

### **Recommended Products/Accessories**

K-23723 Faucet cleaner

K-27060 18" towel bar

K-27061 24" towel bar

K-27062 24" double towel bar

K-27063 Towel ring

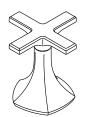
0.5 gpm

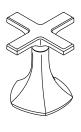
K-27064 Vertical toilet paper holder

K-27065 Pivoting toilet paper holder

K-27069 Robe hook

K-27128 Toilet paper holder with tray





**CSA B651 ADA** OBC

### Codes/Standards

ASME A112.18.1/CSA B125.1

NSF/ANSI 61 NSF/ANSI 372

All applicable US Federal and State material regulations

ICC/ANSI A117.1

OBC

# **KOHLER® Faucet Lifetime Limited** Warranty

See website for detailed warranty information.

### Available Colors/Finishes

Color tiles intended for reference only.

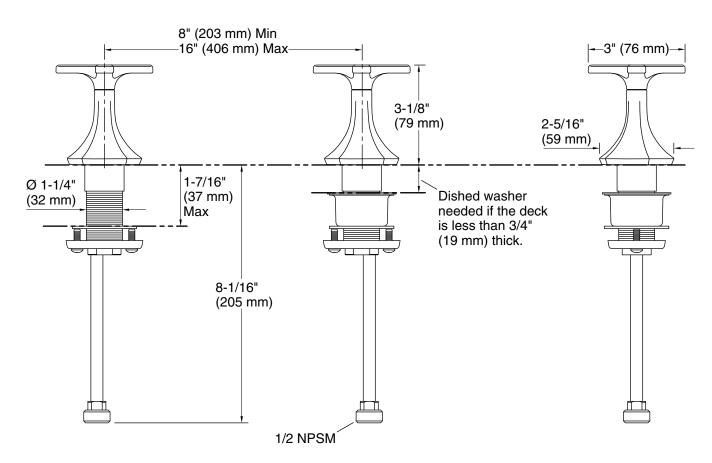
Color	Code	Description
	CP	Polished Chrome
	SN	Vibrant® Polished Nickel
	BN	Vibrant® Brushed Nickel
	BL	Matte Black
	2MB	Vibrant® Brushed Moderne Brass
	ВМВ	Matte Black with Moderne Brass





# Occasion™

Cross bathroom sink faucet handles K-27010-3



### **Technical Information**

All product dimensions are nominal.

Faucet:

Flow rate: 1.2 gal/min (4.5 l/min)

Pressure: 60 psi (4.1 bar)

Drain included: No Drain with overflow: Yes

## **Notes**

Install this product according to the installation instructions.

ADA, OBC, CSA B651 compliant when installed to the specific requirements of these regulations.

