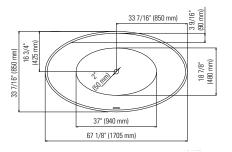
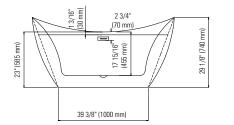




PRODUCT DESCRIPTION:	
Adjustable feet	24-48hrs
Contemporary style	5 days
Above-the-floor rough (AFR)	
Integrated linear overflow and drain kit included, chrome	
WATER CAPACITY:	IMMERSION:
216.2 L	15 3/8 po
BOX SIZE:	
68 1/2" x 35 1/16" x 29 15/16"	
NET WEIGHT:	GROSS WEIGHT:
43 kg	56 kg









1

MUR3466F1

MUR3466F1A

Mass-Air MUR3466F1M Included: 12 injectors, 750W (1 1/2h.p.) Optima blower, with 300W heating element, 72" blower hose extension, and remote control.



#### Included: 12 micro-jets, 750W (1 1/2h,p.) Optima blower, with 300W heating element, 72" blower hose extension, and remote control.

Rouge-Air

### Bathtub drain adapter (picture below) Gel black neck pillow

Overflow and waste included: Chrome

**GENERAL OPTIONS** 

Acrylic Colour: White

White, brushed nickel or black overflow and drain kit

# MASS-AIR / ROUGE-AIR OPTIONS Mass-Air Jet finish: White/Chrome Standard Others: Chrome/Chrome

96" blower hose extension

A blower hose extension is required when the blower is located more than  $4^\prime$  from the bathtub.

# BATHTUB DRAIN ADAPTER

123Connect is a freestanding bathtub rough-in (install before tile).

- Quick, easy and clean installation.
- No access panel required.

- Allows for an installation as close to the wall as possible.



# LINEAR OVERFLOW

White Bru

Brushed nickel

Chrome

Black

Standard



CONFORMITY ATTESTATION Bathtub Standards cUPC

Hydromassage Standard CAN / CSA.B45.10 / CSA.C22.2 / UL-1795




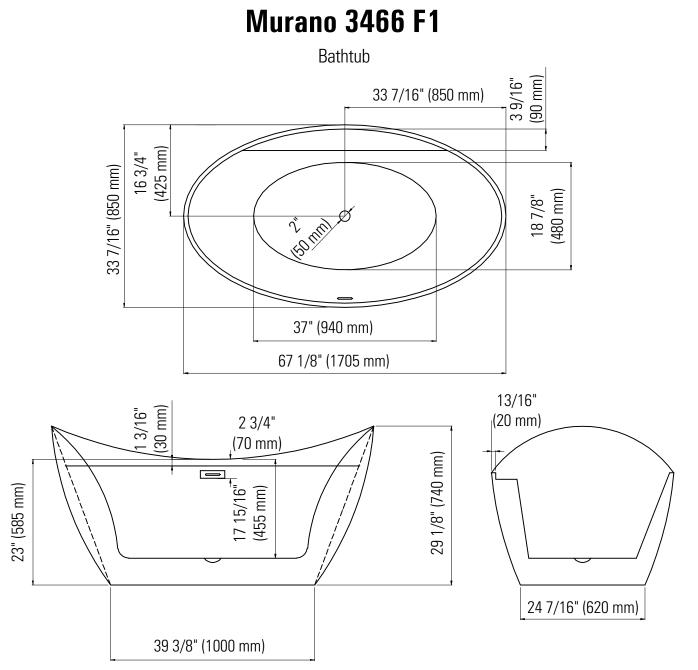
ECORESPONSABLE Certification First manufacturer of bathroom products in North America to be certified ecoresponsible





6835, Picard street, Saint-Hyacinthe (Québec) J2S 1H3 Phone: (450) 773-7058 - produitsneptune.com





Ajustable feet

Above-the-floor rough (AFR)

\*All dimensions are approximate and subject to change without notice Please refer to the installation guide before beginning the installation